

# SICKINNOVATIONS

# THE INNOVATIONS MAGAZINE

Issue 2023/2024

# **EDITORIAL**



At what point is a new product an innovation? If you believe the dictionary, all you have to do is create and introduce a novel, advanced solution. But for SICK, innovation means much more: For us, innovation is not just about creating something new or improving what already exists. Innovation means being imaginative, inventive, courageous and successful. We think about innovation from point of the view of your application, of the customer. We anticipate market developments. This is where "Sensor Intelligence." makes the difference.

Do innovations just happen? No. They require specialist knowledge, expertise and bright minds. Fortunately that is exactly what we have at SICK. We don't just develop for the sake of it, but rather concentrate on the technologies and solutions that give you added value. On the one hand, we focus on our core business, the sensor. At the same time, we utilize the possibilities of the digital and virtual world to deliver holistic solutions for your specific automation needs.

Digitalization in automation is leading to a continuously growing demand for sensor products and applications. To continue to expand our leading position worldwide, we are investing heavily in research and development: The number of R&D employees throughout the Group continues to increase year by year, helping to transform innovative ideas into marketable products. Six new start-up initiatives emerged from an internal business idea competition in 2022. They impressed with concepts for digital business models that are needed in the world of Industry 4.0.

We are generating momentum time and time again with our acceleration forces, as the commitment of our employees to their projects results in impressive vigor. As sensor intelligence brings the innovative impetus to make you, our customers, happy.

Yours,

Dr. Niels Syassen Member of Technology & Digitalization Executive Board, SICK AG

# **SICK**innovations

# UNLEASH THE POWER OF YOUR DATA

The digital revolution has been changing all of our lives for years. But the digitalization of industrial production processes still creates many questions for companies. These include: "What do I need to consider? "When will it pay off for me?" And in particular: "How do I implement it effectively?" A particularly important aspect of this is selecting the right partner, one who can support you with implementation and has expertise in three areas: sensors, integration, and data processing. Because these areas are closely intertwined and influence each other, they need to be tailored to one another.



#### Generating the data at the field level

When implementing digitalization, it is sometimes forgotten that the best connection and the nicest dashboard are pointless if its foundation, i.e. the generation of data, is unreliable. SICK not only has a comprehensive portfolio of sensors, but also a deep understanding of processes and applications. Our experts will advise you when selecting and installing the sensors to ensure that you are actually measuring what really needs to be measured.

#### Interface between OT and IT

SICK offers a multitude of technologies and tools for ensuring a problem-free integration of the data into your control systems. Why? Because which integration options are useful depends on the application, location, and type of measurement. The issue of cybersecurity also plays an important role. SICK is guided in this respect by the international series of standards IEC 62443 "Industrial communication networks – Network and system security". This series of standards also provides a foundation for the development of products.

#### Data analysis and provision

To monitor and improve your processes, you need meaningful and valuable data on which to base your decisions. Our portfolio of digital solutions has been specially developed to provide you with these insights. Learn more about digital solutions and how we can add value for you as well at: www.sick.com/digitalsolutions



# PRODUCT INNOVATIONS: START BENEFITTING FROM THE ADVANTAGES OF INTELLIGENT SENSORS TODAY WITH SICK



# **Detection sensors**

Miniature photoelectric sensors w4S	6
Cylinder sensors MPS-M	8
Color sensors	

0001 3013013	
CSS High Resolution 10	)
CSS/CSX High Speed	2

# **Distance sensors**

Displacement measurement sensors
OD7000
Mid range distance sensors Dx8016
Ultrasonic sensors UC4018

# Safety

### Safety laser scanner

0
2

#### Safety camera sensors

safeVisionary2				•					•	•	•	•	24	
----------------	--	--	--	---	--	--	--	--	---	---	---	---	----	--

# LiDAR and radar sensors

#### 2D LiDAR sensors

picoScan100	•		•	26
3D LiDAR sensors				
multiScan100				28

# Machine vision and identification

Image-based code readers Lector85x
Mobile handheld scanners IDM14x-4, IDM16x-4, IDM24x-4, IDM26x-4
2D machine vision Inspector85x with SICK Nova 34
3D machine vision Ruler3000
Motion control sensors
Magnetic linear encoders STL70S
Inclination sensors TMS/TMM22 Basic 40
Wire draw encoder VarioLine

# Flow measurement

### 

Network and connection technology

# System solutions

5
Software for integration Track and Trace Analytics Lite 50
Track and trace systemsLector Identification System
Object detection systemsAOS Radar56Area Hotspot Detection System58
Quality control systemsPallet Classification System60
Gateway systems Automated Load Detect Ident System 62
Digital services and solutions
Digital solutions for integration SICK Maritime Suite 64
SICK AppSpace SensorApps SICK Nova for Visionary-S/T Mini 66
Digital Services for Integration FTMg Premium Monitoring Box 68
LiDAR localization CODE-LOC 70



# Miniature photoelectric sensors

**W4S** 


Powerful miniature photoelectric sensors and photoelectric proximity sensors for automation

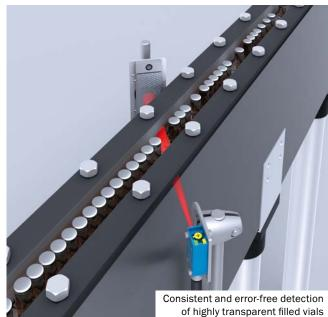
- Innovative technologies enable trouble-free plant operation through reliable object detection
- Many operating modes: Reduction of storage costs thanks to multifunctional variants (MultiMode device WTM4S and WLG4S)
- Very user friendly thanks to quick and convenient commissioning and operation
- Smart Sensors with innovative monitoring, diagnostic functions and process data such as distance values



#### **Product description**

W4S miniature photoelectric sensors and photoelectric proximity sensors are the ideal solution for the intelligent automation of industrial processes. The powerful sensors in the miniature housing reliably detect glossy, flat, uneven, perforated and transparent objects and detect a wide range of parameters such as remission and distance values. The profile is rounded out with an intuitive operating concept and intelligent diagnostic functions.





#### Technical data overview

Dimensions (W x H x D)	12.1 mm x 41.9 mm x 18.6 mm
Light sender	PinPoint LED
Type of light	Visible red light
Enclosure rating	IP66, IP67
Housing material	Plastic
Configuration	Teach-Turn adjustment, teach-in button, cable, none

### Selected products

Principle of operation	Sensing range min. / max.	light spot size (distance)	Light spot shape	Туре	Part no.
Photoelectric proximity sensor (background suppression, foreground suppression, MultiMode)	4 mm / 250 mm 0 mm / 250 mm 4 mm / 500 mm (depending on operating mode)	4 mm (150 mm)	Point-shaped	WTM4SP-22161120A00	1131619
Photoelectric proximity sensor (background suppression)	0 mm / 150 mm	2.5 mm x 16 mm (50 mm)	Linear, two parallel linear light spots	WTB4ST-22161120A00	1131620
Photoelectric proximity sensor (foreground suppression)	0 mm / 130 mm	2 mm (80 mm)	Rectangular, consisting of two parallel light spots	WTF4SD-22162220A00	1132089
Photoelectric retro-reflective sensor (autocollimation, ClearSens)	0 mm / 7.1 m	150 mm (5 m)	Point-shaped	WLG4SP-22162120A00	1132092
Photoelectric retro-reflective sensor (autocollimation)	0 mm / 7.1 m	150 mm (5 m)	Point-shaped	WLA4SP-22162130A00	1136389



#### → www.sick.com/W4






## Cylinder sensors

# **MPS-M**

# Low-cost, high-performance position sensor for T-slot cylinders

- For all commonly used T-slots
- Position feedback within a fixed measuring range of up to 50 mm
- Analog interface: 0 V to 10 V
- IO-Link (position measurement, 8 switching points, actuator diagnosis function)
- Actuator diagnosis data: Piston velocity, piston stroke, magnetic field strengths, etc.





The wear-free measurement principle provides accurate measurement data throughout the entire service life of the sensor

#### **Product description**

The cost-effective MPS-M position sensor detects the piston position in pneumatic drives continuously and with micrometer precision without making contact. It is designed for cylinders with T-slots and can be mounted quickly, easily and securely. After installation, the MPS-M can be used directly for measurements – there is no need for parameterization or teach-in when recording the piston position. It continuously delivers exact position data via analog interface or IO-Link. Up to 8 switching points with different switching modes can also be configured using IO-Link. The actuator diagnosis function of the sensor uses performance data such as piston velocity, piston travel or number of piston strokes to make the processes in pneumatic drives visible.



#### Technical data overview

Output function	Analog (0 V to 10 V), IO-Link
Measuring range	50 mm
Repeatability typ.	0.05 mm
Linearity error typ.	0.3 mm
Housing length	32.5 mm
Enclosure rating	IP67
Ambient temperature, operation	- 20 °C + 70 °C

# Selected products

Connection type	Switching function	Diagnostic functionality	Туре	Part no.
Cable with M8 male connector, with knurled screws, 0.5 m	Analog, IO-Link	Actuator diagnosis	MPS-M50TUH05D45CZZ	1124401
Cable open end, 2 m	Analog, IO-Link	Actuator diagnosis	MPS-M50TUH0BA45CZZ	1124403
Cable with M12 male connector, with knurled screws, 0.3 m	Analog, IO-Link	Actuator diagnosis	MPS-M50TUH03E45CZZ	1124402



9

#### → www.sick.com/MPS-M

For more information, simply enter the link or scan the QR code to get direct access to technical data, CAD design models, operating instructions, software, application examples, and much more.

**O**IO-Link




Color sensors

# **CSS High Resolution**

Detects even very slight color nuances and masters changing distances

- High color resolution
- Sensing distances up to 500 mm as well as automatic sensing distance regulation
- Output of color values (L\*a\*b/RGB) and color similarity
- IO-Link interface, application-specific setup assistance via SOPAS
- Full color TFT display



Suitable for applications with changing distances and object sizes thanks to automatic sensing distance regulation



Structures and color gradients of natural materials are no problem thanks to the innovative teach-in process

### **Product description**

With its high color resolution and an innovative teach-in method, the new CSS High Resolution color sensor can even distinguish between fine color nuances. It also detects color gradients and structured materials like wood. Besides sensing distances of up to 500 mm, the CSS High Resolution comes with an automatic sensing distance regulation feature: The CSS High Resolution detects colors precisely even at changing distances and with varying object sizes. Furthermore, the full color TFT sensor display shows color values (L\*a\*b or RGB) as well as the similarity of a detected color to a taught-in color. Up to 24 colors per identification task (job) can be transferred via the IO-Link interface and saved externally. Thanks to an application-specific setup assistant, the sensor can be quickly installed via the SOPAS software.



#### Technical data overview

Sensing distance	50 mm150 mm 50 mm500 mm
Light spot size	Ø 3.5 mm 6.5 mm <sup>1)</sup> Ø 8 mm 32 mm <sup>1)</sup>
Switching frequency	4 kHz
Response time	120 µs
Configuration	Single Value Teach-in, Multi Value Teach-in
Enclosure rating	IP67
Ambient temperature, operation	- 20 °C + 55 °C

 $^{\scriptscriptstyle 1)}$  Depending on the sensing distance.

#### Selected products

Sensing distance	Light spot size	Connection type	Communication interface	Туре	Part no.
50 mm 150 mm	Ø 3.5 mm 6.5 mm	M12 male connector, 5-pin	IO-Link	CSS-WBG4C4115AA10Z	1120173
50 mm 500 mm	Ø 8 mm 32 mm	M12 male connector, 5-pin	IO-Link	CSS-WBGAD4115AA10Z	1120174
50 mm 150 mm	Ø 3.5 mm 6.5 mm	M12 male connector, 8-pin	IO-Link	CSS-WBG4C4118AA10Z	1113521
50 mm 500 mm	Ø 8 mm 32 mm	M12 male connector, 8-pin	IO-Link, Modbus (RS-485)	CSS-WBGAD4118RZZZZ	1120176



#### → www.sick.com/CSS\_High\_Resolution





Color sensors

# **CSS/CSX High Speed**

# Captures 24 stored colors quickly and offers precise adjustment options

- Switching frequency: 13.8 kHz
- Output of color values (L\*a\*b or RGB) and color similarity
- Output of up to 15 colors using the "Coded" mode
- IO-Link interfaces; SOPAS software with application-specific setup assistant
- CSX: Mounting compatible with predecessor CS8



#### **Product description**

The CSS/CSX High Speed color sensor is characterized by its high switching frequency and its precise, infinitely variable sensitivity adjustment. Furthermore, the sensor outputs color values (L\*a\*b or RGB) as well as the similarity of a detected color to a taught-in color. Thanks to its innovative teach-in procedure, the CSS/CSX High Speed also detects color gradients and structured materials. The switching outputs of the device can be binary coded in "Coded" mode without interfaces, which enables it to output up to 15 colors. Up to 24 colors per identification task (job) can even be transferred via the IO-Link interface and saved externally. The sensor can be quickly and precisely configured for the specific application using the setup assistant in the SOPAS software.



#### Technical data overview

Sensing distance	60 mm (± 9 mm) 13 mm (± 5 mm)
Light spot size	Ø 12 mm 2 mm x 4 mm
Switching frequency	13.8 kHz
Response time	36 µs
Configuration	Single Value Teach-in, Multi Value Teach-in
Enclosure rating	IP67
Ambient temperature, operation	- 25 °C + 75 °C

#### Selected products

Design	Sensing distance	Communication interface	Connection type	Туре	Part no.
Small (CSS)	13 mm	IO-Link	M12 male connector, 5-pin	CSS-WBF114115AA00Z	1120168
Small (CSS)	13 mm	IO-Link, Modbus (RS-485)	M12 male connector, 8-pin	CSS-WBF114118RZZZZ	1115223
Small (CSS)	60 mm	IO-Link	M12 male connector, 5-pin	CSS-WBFA54115AA00Z	1120170
Medium (CSX)	13 mm	IO-Link	M12 male connector, 5-pin	CSX-WBF114125AA00Z	1120177
Medium (CSX)	60 mm	IO-Link	M12 male connector, 8-pin	CSX-WBFA54128AA00Z	1113515





#### → www.sick.com/CSS\_CSX\_High\_Speed



# Displacement measurement sensors

# **OD7000**

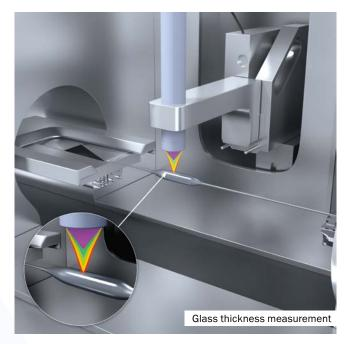
# Precise distance measurement for demanding applications


- Distance measurement using the chromatic confocal method regardless of surface and material changes
- Scanning range: 0.6 mm, 4 mm, 10 mm
- Resolving power: optionally up to 25 nm, 180 nm or 400 nm
- Allows precise and reliable measurement of distances and material thicknesses while being highly cost effective
- Certain variants of the sensor can define an encoder signal as a trigger for measurement data output using the optional integrated encoder input



Product description

The OD7000 is a chromatic confocal distance sensor. It measures distances to objects very precisely and cost effectively – regardless of their surfaces and materials. With a resolution of up to 25 nm, the high performance sensor reliably detects whether surfaces are smooth, or whether objects are positioned precisely or have the desired material thickness. Since the sensor head and control unit are separate from one another, the compact OD7000 is easy to install even in tight measurement locations. Thanks to the intuitive user interface, the device can be configured quickly. Its Ethernet and RS-422 interfaces make system integration easy. Two variants are available, with or without encoder input. For the versions with encoder input, the sensor can be triggered via an encoder signal





#### Technical data overview

6.2 mm 74 mm
≥ 198 nm
≥ 1.4 µm
≥ 4 µm
≤ 10 kHz
02
02
Visible white light
✔, RS-232, RS-422 / RS-232, RS-422
✓, TCP/IP/TCP/IP
2
Current output/Voltage output
0 °C + 50 °C

# Selected products

Communication interface	Measuring range	Analog output type	Digital output	Туре	Part no.
	6.2 mm 6.8 mm	Current output / Voltage output	2	0D7000-10061032	6079486
		-	0 0D7000-10061031	6079487	
Serial, Ethernet	35.5 mm 39.5 mm	Current output/ Voltage output	2	OD7000-10401031	6079489
		-	0	0D7000-10401032	6079490
	64 mm 74 mm	Current output / Voltage output	2	OD7000-11001031	6079491



#### → www.sick.com/0D7000



# Mid range distance sensors

# **Dx80**

# A new level of precision

- Measuring ranges of 0.05 m to 80 m on white, up to 14 m on black
- Accuracy +/-2 mm, maximum resolution 0.1 mm
- Highly accurate measurements for increasing your process quality and saving valuable resources
- TFT color display and user-friendly menu guidance
- Resistant to ambient light and temperature changes





#### **Product description**

The Dx80 distance sensor combines a large measuring range with remarkable accuracy. Our specialist team has achieved this by selecting advanced materials and sophisticated measurement principles. The Dx80 distance sensor offers a measurement accuracy of +/-2 mm at a maximum scanning range of 80 m. Whether you design production lines, develop professional systems or are an expert in mobile machinery, our Dx80 distance sensor serves as a precision tool. Thanks to the extremely compact design, it can be used in the tightest of spaces. Even harsh ambient conditions cannot harm this sensor.



### Technical data overview

Measuring range	50 mm 80,000 mm, 90% remission factor, measuring cycle time 3,000 ms 50 mm 40,000 mm, 90% remission factor 50 mm 14,000 mm, 6% remission factor
Repeatability	≥ 0.2 mm
Accuracy	± 2 mm
Response time	33 ms 68 ms
Output time	33 ms, 50 ms, 100 ms, 200 ms 3,000 ms
IO-Link	✓, IO-Link V1.1, COM3 (230.4 kBaud)
Analog output Quantity Type	1 Current output/Voltage output
Digital output	1 2 x push-pull: PNP/NPN
Ambient temperature, operation	- 10 °C + 50 °C, Uv ≤ 30 V
Light sender	Laser, red
Laser class	2 (IEC 60825-1:2014)

#### Selected products

Communication interface	Analog output type	Number of digital outputs	Response time	Туре	Part no.
IO-Link	Current output / Voltage output	12	33 ms 68 ms	DT80-311111	1118113





#### → www.sick.com/Dx80



Ultrasonic sensors

# **UC40**

The intelligent ultrasonic all-rounder with the flexible design

- Measuring range up to 5,000 mm
- Push-pull digital output with IO-Link and analog output
- Integrated temperature compensation
- Powerful due to application-specific adaptable sound cone and interference echo suppression
- Resistant to harsh conditions such as rain, fog and dust



flexibility and also reduces warehousing costs




It doesn't get much easier than this: Thanks to the intuitive pushlock mounting concept, the UC40 can be installed in no time at all

#### **Product description**

The UC40 is a compact ultrasonic sensor for medium distances that precisely detects the distance, presence or position of objects, regardless of material color and ambient light. That means it is also suitable for level monitoring and collision avoidance. Thanks to the convenient push-lock mounting concept and integrated analog and digital interfaces with IO-Link, the UC40 can be installed quickly and used anywhere. A rotating sensor head facilitates alignment while IO-Link and teach-in buttons accelerate parameterization. The sound cone can be adjusted variably to the requirements on site. Interference signals can be easily suppressed. This increases performance and ensures reliable object detection.





Precise measurement data in indoor and outdoor operation thanks to rugged housing and integrated temperature compensation

#### Technical data overview

Operating range, limiting range	65 mm 3,400 mm, 5,000 mm
Resolution	0.1 mm / 1 mm
Repeatability	± 0.15%
Accuracy	±1%
Output time	16 ms 41.6 ms
Switching frequency	4 Hz / 7 Hz / 10 Hz
Analog output	Automatic: 4 mA 20 mA / 0 V 10 V
Digital output	Push-pull: PNP/NPN
IO-Link	IO-Link V1.1
Enclosure rating	IP65, IP67
Ambient temperature, operation	– 25 °C + 70 °C
Dimensions (W x H x D)	40 mm x 40 mm x 66 mm
Display	4 x LED

### Selected products

Operating range, limiting range	Response time	Digital output	Analog output type	Туре	Part no.
65 mm 350 mm, 600 mm	64 ms	1 2 x push-pull: PNP/NPN	Current output / Voltage output	UC40-11211H	6081948
200 mm 1,300 mm, 2,000 mm	96 ms	1 x push-pull: PNP/NPN	-	UC40-11311B	6081946
350 mm 3,400 mm, 5,000 mm	160 ms	1 2 x push-pull: PNP/NPN	Current output / Voltage output	UC40-11411H	6081950



#### → www.sick.com/UC40





Safety laser scanner

# nanoScan3 Pro – EFI-pro, EtherNet/IP™

The smallest safety laser scanner from SICK – extremely rugged and highly precise

- Only 80 mm high for simple and space-saving design on mobile platforms
- Extremely resistant to light, dust and dirt thanks to the safeHDDM<sup>®</sup> scanning technology
- Protective field range: 3 m, scanning angle: 275°
- Up to 128 freely configurable fields
- New: Easy integration into control systems via EtherNet/ IP<sup>TM</sup> CIP Safety<sup>TM</sup> and EFI-pro




n productivity thanks to secure network integration via EtherNet/IP™ CIP Safety™ or EFI-pro

Fast device changeover thanks to system plug with integrated configuration memory

#### Product description

The nanoScan3 is the smallest safety laser scanner from SICK. It is well suited for the protection and localization of mobile platforms. Thanks to the reliable safeHDDM<sup>®</sup> scanning technology, it delivers high-precision measurement data and is extremely resistant to light, dust or dirt. The easy operation of the Safety Designer configuration software and the clever integration options of the nanoScan3 ensure flexibility in applications and also save time. The nanoScan3 therefore offers a high level of performance and availability in a compact housing, thereby securing system productivity.



### Technical data overview

Application	Indoor
Protective field range	3 m
Warning field range	10 m
Scanning angle	275°
Number of fields	8 / 128
Number of monitoring cases	2 / 128
Number of simultaneously monitored fields	≤ 8 (per nanoScan3 Pro EFI-pro safety laser scanner)
Response time	≥ 70 ms
Integration in the control	Local inputs and outputs (I/O) EFI-pro CIP Safety™ over EtherNet/IP™
Safety level	Type 3, PL d, SIL2

### Selected products

Integration in the control	Туре	Part no.
Local inputs and outputs (I/O), EFI-pro	NANS3-CAAZ30AA1	1126792
EFI-pro	NANS3-CAAZ30ZA1	1126793
CIP Safety™ over EtherNet/IP™	NANS3-CAAZ30IZ1	1126794



#### → www.sick.com/nanoScan3



Safety laser scanner

# outdoorScan3 Pro – PROFINET and airWiper

# The safety laser scanner for outdoor automation

- High productivity through safe man-machine cooperation indoors and outdoors
- Certified in accordance with ISO 13849 and IEC 62998 for protecting people indoors and outdoors
- Modular accessories for high performance even in changing weather conditions
- New: Integration into the controller via PROFINET PROFIsafe
- New: airWiper sensor kit for compressed air cleaning of the optics cover for increased availability



### **Product description**

The outdoorScan3 safety laser scanner protects people outdoors in a wide range of mobile and stationary applications. Thanks to intelligent algorithms and the outdoor safeHDDM<sup>®</sup> scanning technology, the sensor achieves high productivity even in unfavorable weather conditions. The outdoorScan3 stands out thanks to the rugged housing, smart connection technology and advanced diagnostic functions. Modular accessories are also available to meet your application requirements. The Safety Designer configuration software from SICK enables intuitive operation.





### Technical data overview

Protective field range	4 m
Warning field range	40 m
Scanning angle	275°
Number of fields	128
Number of monitoring cases	128
Response time	≥ 115 ms
OSSD pairs	0
Integration in the control	PROFINET PROFIsafe
Safety level	Type 3, PL d, SIL2
Compressed air cleaning	Possible

### Selected products

Integration	Protective field	Number of fields	Compressed air cleaning	Туре	Part no.
			Not possible	MICS3-CBUZ40PZ1P01	1094474
PROFINET PROFIsafe	4 m	128	Possible	airWiper Kit outdoorScan3 Pro – PROFINET	1128913



#### → www.sick.com/outdoorScan3



Safety camera sensors

# safeVisionary2

# Safe 3D environment perception opens up new dimensions

- Solve your safety applications simply and efficiently with the safe 3D environment perception
- Use the additional precise 3D measurement data for automation tasks, e.g., contour-based navigation for your mobile vehicles
- Benefit from user-friendly configuration, commissioning and diagnostics
- Compact shock and vibration resistant design with enclosure rating IP65 / IP67



Outstanding 3D measurement data for automation tasks



Space-saving integration thanks to compact dimensions

#### Product description

With its safeVisionary2, SICK is opening up new dimensions in safety technology. The 3D time-of-flight camera allows for safe three-dimensional environment perception which you can use to increase the safety and efficiency of your applications. Thanks to the precise measurement data, the camera also reliably solves automation tasks, thus eliminating the need for you to purchase additional hardware components. safeVisionary2 has a compact, rugged design and can be used reliably in a wide range of everyday industrial applications.





# Technical data overview

Protective field range	≤ 2 m
	≤ 4 m in Increased scanning range mode
Warning field range	≤ 7.3 m
Distance measurement range	≤ 16 m
Number of simultaneous protective fields	2
Number of monitoring cases	8
Measurement data output	Ethernet
Dimensions (W × H × D)	70 mm × 80 mm × 77 mm
Field of view	68° x 42° (protective field evaluation)
	68° x 58° (measurement data)
Frame rate	30 fps
Resolution	512 x 424 pixels
Safety level	Type 2, PL c, SIL1, SILCL1

# Selected products

Description	Туре	Part no.
Safe 3D time-of-flight camera	V3SA2-ABBABBAAN1	1116398



#### → www.sick.com/safeVisionary2





# 2D LiDAR sensors

# picoScan100

# Powerful and cost-effective in a compact housing

- Scanning range: 75 m (90% remission); angular resolution: 0.5° to 0.05°
- Dynamic Sensing Profiles
- High measurement accuracy measurement noise, scan field flatness and angular accuracy
- Scanning frequency: 15 Hz to 50 Hz
- Efficient data processing inside the sensor ensures high availability in applications, e.g. for localization and navigation of autonomous mobile robots

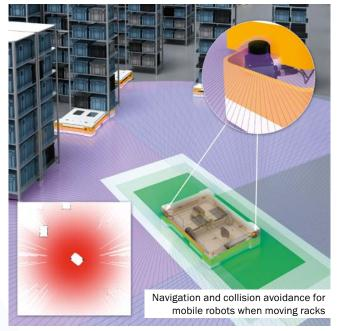




conditions thanks to multi-echo technology

#### **Product description**

With a large scanning range, fine angular resolution and high sensitivity, the picoScan 2D LiDAR sensor, successor of the TiM series, is setting new standards. It also reliably detects small and dark objects. The sensor delivers exact measurement data and features integrated processing of data that is transmitted through various communication interfaces. The compact picoScan equipped with multi-echo technology has a rugged housing and ensures reliable measurement results even under harsh ambient conditions. It can be used in demanding industrial applications both in- and outdoors. The picoScan, available in three variants (Core, Prime and Pro), can also be adapted with other features to meet individualized requirements.





#### Technical data overview

Dimensions (W x H x D)	60 mm x 60 mm x 82 mm
Aperture angle	276°
Scan field flatness	± 1°
Spot size	Divergence typ.: 4.8 mrad, optics cover 8 mm
Systematic error	typ. ± 20 mm, max. 30 mm
Statistical error	≤ 5 mm (0.05 m 5 m)
Protection class (with system plug connected)	IP65 (IEC 60529:1989+AMD1:1999+AMD2:2013) IP67 (IEC 60529:1989+AMD1:1999+AMD2:2013)
Ambient operating temperature	- 33 °C + 50 °C
Ambient light immunity	100 klx, indirect

#### Selected products

Scanning range	Digital add-ons	Integrated application	Туре	Part no.
	-	Measurement data output	picoScan150 Core w/o add-on	1134607
25 m (max)	Multi-echo technology, Data Reduction & Data Preparation package Reliability package, LMDscandata (data format)	Measurement data output	picoScan150 Core-1	1134608
60 m (max)	Dynamic Sensing Profile package Multi-echo technology	Field evaluation (future function via firmware update)	picoScan150 Prime-1	1134609
120 m (max)	Data Reduction & Data Preparation package Reliability package LMDscandata		picoScan150 Pro-1	1134610



#### → www.sick.com/picoScan100





# **3D LiDAR sensors**

# multiScan100

Precise detection and localization everything in 3D

- 16 fanned scan layers, vertical aperture angle of 65°
- The 360° all-round view and a large vertical aperture angle make it possible to cover a large working range
- Can be used for localization tasks thanks to high-resolution 0° scan layer
- High measurement accuracy with low measurement noise for precise fine positioning
- Individual configuration possible thanks to apps and software add-ons whose measurement data the sensor evaluates directly






Large aperture angle for detailed environment perception

#### **Product description**

The multiScan100 3D LiDAR sensor is a real multi-talent. Thanks to its high-resolution 0° scan layer, it is suitable for mapping and localization. The sensor generates a 3D point cloud that can be used to detect people and objects. It effortlessly detects fall edges and overhanging obstacles. This is how it reliably protects mobile platforms from accidents and failures. Thanks to its large working range, the sensor is also suitable for stationary applications. The multiScan100 can be individually configured and easily integrated. In addition to the device, there is a continuously growing modular software system with apps and software add-ons. A system plug for common interfaces ensures quick and flexible implementation.





### Technical data overview

Integrated application	Measurement data output, 3D object detection
Aperture angle	
Horizontal	360°
Vertical	65°, 22.5°42.5°, DIN ISO 8855
Angular resolution	0.125°, 2 high-resolution scan layers 1°, 14 scan layers
Working range	0.05 m 60 m
Scanning range	
At 10 % remission	10 m, at 100 kLux
At 10 % remission	12 m, at 10 kLux
At 90% remission	15 m, at 100 kLux
At 90% remission	30 m, at 10 kLux
Scanning frequency	20 Hz
Ambient operating temperature	– 30 °C + 50 °C
Ethernet	V
Weight	0.7 kg

#### Selected products

Measurement principle	Spot size	Connection type	Remission factor	Туре	Part no.
Statistical measurement procedure	5.3 mrad (0.3 °) 7.5 mrad (0.3 ° + 0.125 °)	2 x M12 round connector	2 % > 1.000%, Reflector	MULS1AA-112211	1131164



#### → www.sick.com/multiScan100




Image-based code readers

# Lector85x

Quick and efficient code identification without expert support

- AI-based segmentation, super resolution, multi-core CPU
- Large depth of field, extra-large field of view
- 12, 9 or 5 megapixel resolution, various lenses and illumination colors
- High sort rate and reduction of manual rework thanks to high read rates for all objects, regardless of the code quality
- High-performance decoder and processor ensure high object throughput at low object distances, even at high conveyor speeds





Al-based segmentation – efficient image processing

#### **Product description**

The Lector85x image-based code reader is designed for very high scanning performance and equally high throughput. The small camera has a resolution of up to 12 megapixels, an enormous depth of field and field of view as well as very good computing power. For reading stations, this means a compact design as well as fewer devices and installation work. When combined with Al-based segmentation, the camera reliably identifies codes even at conveyor speeds of up to 3.5 m/s and correctly assigns the codes to objects. This guarantees efficient identification processes and significantly reduces manual rework. The Lector85x can be intuitively configured using a web server and is ready for use within a few minutes – without the need for specialist knowledge.





#### Technical data overview

Focus	Adjustable focus (manual)
Sensor resolution	2,464 px x 2,048 px 4,096 px x 2,176 px (depending on type)
Scanning frequency	30 Hz / 20 Hz (depending on type)
Enclosure rating	IP65
EtherNet/IP™	✓, TCP/IP
CAN	V
Serial	✔, RS-232, RS-422
USB	✔, USB 2.0
Weight	640 g

### Selected products

Sensor resolution	Communication interface	Optical focus	Readable code structures	Туре	Part no.
2,464 px x 2,048 px	EtherNet/IP™ CAN	Adjustable focus (manual)	1D codes, 2D codes, Stacked	V2D8505R- 1MCXXXALOSXXXX	1130543
4,096 px x 2,176 px	Serial USB	Adjustable focus (manual)	1D codes, 2D codes, Stacked	V2D8509R- 1MCXXXALOSXXXX	1130539





#### → www.sick.com/Lector85x



Mobile handheld scanners

# IDM14x-4, IDM16x-4, IDM24x-4, IDM26x-4

# Convenient and reliable identification of codes

- Identification of common 1D and 2D codes (including PDF417)
- Quick and accurate identification even of poorly printed bar codes eliminates the need to enter data manually
- Highly reliable thanks to the industrial variant with an enclosure rating of IP65 and rugged housing
- Easy configuration: Either by scanning a single barcode or using intuitive software





Easy PROFIBUS integration into track and trace systems

### **Product description**

The IDM mobile handheld scanners reliably detect 1D and 2D codes, including stacked codes such as PDF417. Standard or very rugged variants with an enclosure rating of IP65 are available to suit the application and ambient conditions. Light, ergonomically shaped housing as well as read confirmation by LED, beeper and vibration ensure easy and intuitive operation. Cable and wireless variants ensure flexibility and mobility. The connection modules from SICK are especially suitable for integrating the device into industrial fieldbuses such as PROFIBUS or PROFINET. The combination of reliable code reading, rugged design, and SICK connectivity enables them to be used in a variety of industrial applications.



#### Technical data overview

Readable code structures	1D codes, Stacked, 2D codes
Reading distance	0 mm 850 mm
Ambient operating temperature	– 20 °C + 50 °C
Enclosure rating	IP41, IP42, IP52, IP65
Ethernet	<ul> <li>, TCP/IP, optionally via external connection module</li> <li>, optionally via external connection module</li> </ul>
PROFINET	$\checkmark$ , optionally via external fieldbus module
EtherCAT <sup>®</sup>	$\checkmark$ , optionally via external fieldbus module
Serial	✓ / RS-232 TTL ✓ / RS-232
PROFIBUS DP	$\checkmark$ , optionally via external fieldbus module
USB	V
WPAN	$\checkmark$

#### Selected products

Application	Readable code structures	Reading distance	Scanner design	Туре	Part no.
Standard application	1D codes, stacked	20 mm 850 mm	Cable connection variant	IDM140-411S	6080729
Industrial application	1D codes, stacked	20 mm 850 mm	Wireless variant	IDM161-411S	6080745
Standard application	1D codes, 2D codes, stacked	30 mm 400 mm	Cable connection variant	IDM240-411S	6080735
Industrial application	1D codes, 2D codes, stacked	30 mm 400 mm	Wireless variant	IDM261-411S	6080751



#### → www.sick.com/IDM




2D machine vision

# Inspector85x with SICK Nova

# The big picture firmly in view

- Powerful quad-core CPU
- Up to 12megapixel resolution and strong illumination
- Integrated quality inspection toolset for localization, inspection and measurement
- Optional intelligent inspection toolset for classification and anomaly detection
- SICK Nova plug-in tools with Lua scripting language for easy customization of inspection tasks



### **Product description**

With its powerful processor, the Inspector85x 2D vision camera offers solutions for complex inspection tasks even at high process speeds. The high resolution of the camera chip, together with the strong illumination, enables outstanding image quality, even with large objects. Dual-port fieldbus support ensures fast and flexible sensor integration in industrial applications. The Nova InspectorP SICK SensorApp with the Quality Inspection toolset is preinstalled on the camera. This allows both experts and non-experts to quickly and easily configure the sensor via an intuitive webbased user interface. And with the Intelligent Inspection Upgrade License, users have easy access to deep learning tools.



#### Technical data overview

Areas of application	Classification, identification, positioning, 1D code, 2D code, presence check, quality control, measuring
Included license	The quality inspection license provides a toolset to ensure that the items produced have the exact qualities in terms of the presence and dimensions of details. The Intelligent Inspection License enables productive use of the complete tool set, including powerful deep learning image analysis tools for solving problems that are not possible with rule-based machine image processing.
Extension options	Optional Intelligent Inspection Upgrade License for devices ordered with Quality Inspection. Customized or new tools can be added with the SICK Nova tool plug-in. Development and customization of the tools is supported by SICK AppSpace and SICK AppStudio.
Ethernet	✓, Gigabit Ethernet: TCP/IP, FTP; EtherNet/IP <sup>™</sup> Dual Port; PROFINET Dual Port
Distance	500 mm 2.500 mm
Dimensions	143.3 mm x 90 mm x 46 mm, housing only, without lens and optics protection hood

#### Selected products

SensorApp	Sensor resolution	Optical focus	Included license	Туре	Part no.
Nova InspectorP	2,464 px x 2,048 px (5 megapixels)	Adjustable focus (manual)	Quality Inspection License	V2D8505P NOVA 2D QI	on request
			Intelligent Inspection License	V2D8505P NOVA 2D II	on request
	4,096 px x 3,008 px (12 Mpixel) (manual)	Adjustable focus	Quality Inspection License	V2D8512P NOVA 2D QI	on request
		(manual)	Intelligent Inspection License	V2D8512P NOVA 2D II	on request



#### → www.sick.com/Inspector85x

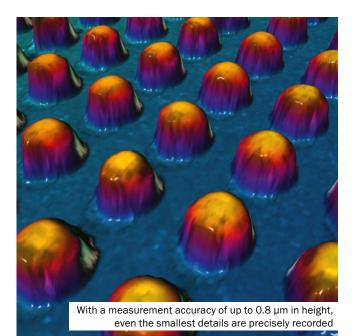



3D machine vision

# Ruler3000

# Fast to high 3D performance


- CMOS sensor from SICK with ROCC technology for outstanding 3D performance
- 3D profiles at up to 46 kHz with reduced ROI
- Factory calibration shortens integration time
- Guaranteed field of view simplifies commissioning
- Suitable for batch size 1 as well as flexible production thanks to reliable and accurate measurements on dark and glossy surfaces





#### **Product description**

Thanks to its high accuracy and unprecedented measuring speed, the new Ruler3000 3D camera generation is the first choice for system integrators in the field of industrial machine vision. Equipped with unique 3D CMOS sensor from SICK tailored to demanding image processing tasks, the Ruler3000 cameras deliver highly reliable measurement results. The factory-calibrated sensor determines the true 3D shape of an object regardless of its contrast or color. ruler3000 3D cameras feature accurate measured values, a height resolution of up to 0.8 µm and 3200 data points per profile. That means the numerous variants of this camera offer solutions for very different challenges. The guaranteed field of view concept ensures problem-free commissioning. Conformance to GigE Vision and GenlCam standards ensures cost-effective integration.



#### Technical data overview

Technology	3D line scanning
Scan/frame rate	46,000 3D profiles/s, in reduced ROI 7,000 3D profiles/s, full format
Scattered light measurement	✓
Reflection measurement	V
3D measurement	✓
Precalibrated	V
Enclosure rating	IP65, IP67
Configuration software	Stream Setup
Ethernet	✓, UDP/IP

#### Selected products

Sub product family	Working distance	Illumination color	Laser class	Туре	Part no.
Ruler3120	430 mm 1,445 mm	Red, laser, visible, 660 nm, ± 15 nm	2	V3DU3-120RM21A	1115260
Ruler3060	395 mm 815 mm	Red, laser, visible, 660 nm, ± 15 nm	2	V3DU3-060RM21A	1122973
Ruler3010	99 mm 149 mm	Blue, laser, visible, 450 nm, ± 10 nm	3R	V3DX3-010BR21A	1126983
Ruler3004	54.2 mm 71.8 mm	Blue, laser, visible, 450 nm, ± 10 nm	3R	V3DX3-004BR21A	1126984
Ruler3002	46.7 mm 55.4 mm	Blue, laser, visible, 450 nm, ± 10 nm	ЗR	V3DX3-002BR21A	1126985



#### → www.sick.com/Ruler3000



Magnetic linear encoders

# STL70S

Ultra high speed measurement for linear direct drives


- STL70-2 certified according to SIL2 and PL d (HIPERFACE<sup>®</sup> interface)
- High availability compared to optical systems even with dust, contamination and moisture
- High traversing speeds: up to 10 m/s
- Easy to mount thanks to a rotating M12 male connector and status LED that indicates the optimal mounting position of the motor feedback system



#### **Product description**

Precision, speed, dynamics, and high stiffness – it is exactly these properties that play a significant role in modern applications in drive technology. The STL70 linear motor feedback system fulfills all these characteristics thanks to the HIPERFACE® interface. The SIL2 STL70-2 certified motor feedback system is used for safe position and speed detection in linear motors and axes. The magnetic principle of operation, the long measuring length of up to 16 m, and the high resolution open up a broad range of application possibilities.





#### Technical data overview

Communication interface	HIPERFACE®
Resolution	0.448 μm
Measuring lengths	up to 16,384 mm
Safety integrity level	SIL2 (IEC 61508), max. SIL2 (EN 62061)
Connection type	Male connector, M12, 8-pin, universal
Safety-related accuracy	$\pm 0.5$ mm, = $\pm 1/4$ pin length
Safety-related measuring increment	0.25 mm
Repeatability	< 1 µm
System accuracy	± 10 µm
Max. reading distance	0.8 mm

#### Selected products

System part	Connection type	Communication interface	Туре	Part no.
Read head	Male connector, M12, 8-pin, universal	HIPERFACE®	STL70-2HA8	1135012



#### → www.sick.com/STL\_ETL70



#### Inclination sensors

### TMS/TMM22 Basic

#### The rugged all-rounder for inclination measurement

- Measuring range: up to 360° (1-axis) or up to ± 90° (2-axis)
- Measurement accuracy: ± 0.1°
- Preset function for zeroing during installation
- Programmable with PGT-15 via SOPAS ET
- High reliability thanks to rugged sensor design with dust- and waterproof enclosed electronics







Ideal for extreme conditions thanks to the fully-encapsulated electronics and enclosure ratings IP66, IP68 and IP69K

#### **Product description**

The TMS22 (single-axis) and TMM22 (dual-axis) inclination sensors provide very precise, cost-effective inclination measurements. The foundation for this is powerful MEMS technology, which scores points with an error tolerance of  $\pm 0.1^{\circ}$  and high repeatability. The measured values are output via a linearized analog signal. In order to meet the requirements on resistance for outdoor applications such as solar plants, the sensor electronics are embedded directly into the housing during injection molding. This means TMS/TMM22 devices comply with the requirements according to enclosure rating IP66, IP68 or IP69K. The compact design with a height of 10.4 mm also offers countless integration options. Sensor variants that can be parameterized on the user side are also available.





#### Technical data overview

Number of axes	1/2
Communication interface	Analog, current Analog, voltage
Measuring range	
Single-axis	
Dual-axis	± 5° ± 90°
Housing material	Plastic (PA12), glass fiber reinforced
Error limits G	0,1°

#### Selected products

Number of axes	Measuring range	Communication interface	Error limits G	Туре	Part no.
1	360°	Analog, current	0,1°	TMS22B-PKG360	1129143
2	± 90°	Analog, current	0,1°	TMM22B-PKG090	1124499
1	360°	Analog, voltage	0,1°	TMS22B-PLG360	1129144
2	± 90°	Analog, voltage	0,1°	TMM22B-PLG090	1124548



#### → www.sick.com/TMS\_TMM22



Wire draw encoder

### VarioLine

### The flexible wire draw encoder for indoor and outdoor areas

- Modular measuring system with a wide selection of interfaces
- Measuring range up to 3 m
- Rugged wire with 0.81 mm diameter; optional dirt scraper
- Easy and space-saving integration thanks to compact housing and deflection rollers
- Long period of operation, as diagnostic options and intelligent sensor functions are available via Smart Tasks



#### **Product description**

The compact VarioLine wire draw encoder is the ideal solution for measuring distances of up to 3 m. Its rugged stainless-steel housing, combined with a high retraction force, ensures a long service life for the device – even under harsh conditions. The VarioLine is also compatible with all other SICK encoders thanks to its extensive range of accessories and numerous interfaces. The wire draw encoder can be easily integrated into many installation spaces thanks to the deflection rollers. Smart tasks, diagnostic functions and numerous programming options make the wire draw encoder very flexible.



#### Technical data overview

Measurement length	0 m 3 m
Communication interface	IO-Link, CANopen, SSI, SAE J1939, PROFINET, EtherCAT <sup>®</sup> , EtherNet/IP™, analog, incremental (type-dependent)
Resolution	0,001 mm 5 mm (depending on type)
Repeatability	≤ 0.5 mm ≤ 0.3 mm (on request)
Material, wire draw mechanism housing	Stainless steel 1.4301
Measuring wire diameter	0.81 mm
Operating temperature range	- 30 °C + 70 °C

#### Selected products

Communication interface	Connection type	Resolution (wire draw + encoder)	Туре	Part no.
IO-Link	Male connector, M12, 4-pin, universal	0.01 mm	BCV08- Q1PM03M200	1133465
CANopen	Male connector, M12, 5-pin, universal	0.01 mm	BCV08- C1QM03M400	1133454
SAE J1939	Male connector, M12, 5-pin, universal	0.01 mm	BCV08- J1QM03M200	1133458
PROFINET	Male connector, 1x, M12, 4-pin, axial Female connector, 2x, M12, 4-pin, axial	0,0009 mm	BCV08- N1BM03N200	1133460
Analog, current, 420 mA	Cable, radial, 3 m	0.08 mm	BCV08-K1K- M03P200	6084942



#### → www.sick.com/VarioLine



#### Magnetostrictive linear encoders

DAX

#### Flexible linear encoders for industrial tasks


- Magnetostrictive principle of operation
- Measuring lengths: 50 to 2,500 mm
- Minimal maintenance costs thanks to wear- and maintenance-free measurement principle
- Easy integration into new and existing plant designs thanks to maximum system flexibility, minimum required installation space and individual adaptation capabilities
- Available interfaces: Analog and CANopen



#### **Product description**

The linear encoders in the DAX<sup>®</sup> product family are suitable for determining the absolute position of piston rods in hydraulic cylinders and linear movements in industrial plants. Thanks to the use of magnetostrictive technology, the encoder is completely wear- and maintenance-free. Individual configuration options ensure customized integration in nearly any application. With its flexible system architecture, the DAX<sup>®</sup> linear encoder enables features such as backward compatibility with manufacturer-specific position magnets. Additional intelligent functions for condition monitoring, for example, allow predictive maintenance and create transparency about the current machine condition. This minimizes unplanned downtime and increases efficiency.





#### Technical data overview

Measurement length	0.05 m 2.5 m (freely configurable in 1 mm steps)
Communication interface	Analog, CANopen
Resolution	10 µm 100 µm (depending on type)
Connection type	Male connector, M12, 5-pin Male connector, M12, 8-pin
Designs	DAX Threaded DAX Slider DAX Low Profile

#### Selected products

Design	Communication interface	Measuring range	Connection type	Туре	Part no.
DAX Low Profile	Analog/Current	0 mm 1,000 mm	Male connector, M12, 5-pin	DAXLAN- 1000BA080000E00	1137134
DAX Low Profile	CANopen	0 mm 250 mm	Male connector, M12, 5-pin	DAXLON- 0250B3080001900	1137133
DAX Slider	Analog/Current	0 mm 2,500 mm	Male connector, M12, 5-pin	DAXSAN- 2500SA000900E00	1135666
DAX Slider	CANopen	0 mm 1,000 mm	Male connector, M12, 5-pin	DAXSON- 1000S1040901300	1132835
DAX Threaded	Analog/Current	0 mm 650 mm	Male connector, M12, 8-pin	DAXTAN- 0650RA1J0100W01	1134544



#### → www.sick.com/DAX



Gas flow meters

### **FLOWSIC550**

### HIGH PRESSURE GAS FLOW METER FOR NATURAL GAS DISTRIBUTION

- Ultimate measurement certainty and safety of continuous gas supply
- Easy installation, compatible with turbine meters
- Reduction of installation costs due to integrated flow conversion
- Easy commissioning and data readout via FLOWgate<sup>TM</sup> (PC and app)
- Autonomous operation possible



#### **Product description**

State-of-the-art technology for maximum measurement accuracy: The new FLOWSIC550 ultrasonic compact gas flow meter from SICK ensures highly accurate billing of low volume flows in high-pressure networks – a perfect complement to the FLOWSIC500. Thanks to its lack of mechanical moving parts, the FLOWSIC550 is rugged, reliable, and maintenance-free – allowing for a significant reduction in operating costs. It is overload-proof, accurate and is monitored by an intelligent diagnostics system. FLOWSIC550 can be easily integrated into existing measuring stations. FLOWSIC550 works either in mains operation or is self-sufficient in terms of energy. When used in transfer and measuring stations, FLOWSIC550 ensures a continuous and blockage-free gas supply.



(natural gas distribution and transport, natural gas storage)



#### Technical data overview

Measurands	Operational volume, operational volume flow, gas velocity, volume under s.c.*, volume flow under s.c.* *Additionally with integrated volume correction
Measurement principle	Ultrasonic transit time difference measurement
Meter sizes	DN50 to DN150
Accuracy class	1.0
Diagnostic functions	Permanent measured value monitoring
Flange types	PN40, PN63, ANSI300, ANSI600
Overall length	3D
Temperature range	– 40 °C 70 °C
Outputs	2 × RS485, 2 × pulse, 1 × status
Volume correction	Data archives and protocols
Voltage supply	External intrinsically safe supply or battery operation (5 years)
Service interface	USB or BTLE adapter
Ex approvals	CSA, ATEX, IECEx

#### Selected products

Description	Туре	Part no.
Gas flow meters	FLOWSIC550	on request



#### → www.sick.com/FLOWSIC550



#### Sensor Integration Machine

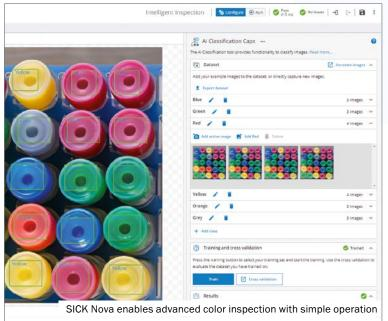
# SIM2x00 with SICK Nova

# Powerful, customizable 2D machine vision in a small space

- Quality Inspection toolset for localization, inspection, measurement and color testing
- Intelligent Inspection toolset for anomaly detection and classification
- Supports picoCam2 and midiCam2
- Medium to high resolution for black/white and color images
- Quick customization thanks to Nova plug-ins




SIM2x00 Nova with picoCam2 or midiCam2 enables support for high-performance inspections in color or monochrome



#### Product description

The SIM2x00 Nova Sensor Integration Machine is designed for machine vision applications that require high frame rates and high resolutions. The device fits into tight installation spaces and is used together with the picoCam2 or midiCam2 2D camera for color and black and white recordings. The Quality Inspection toolset ensures that manufactured products meet their specifications exactly, e.g. in terms of appearance and dimensions. The Intelligent Inspection toolset uses deep learning technology to solve complex tasks. Users can easily add standard and custom Nova tools from SICK. Custom tools are created quickly using a SICK AppSpace license. They can be used to perform special inspection tasks.



#### Technical data overview

Areas of application	Powerful 2D vision solution, classification, identification, position determination, presence control, quality control, measurement
Included license	The Quality Inspection License provides a toolset to ensure that products, once manu- factured, meet exact requirements, such as dimensions and presence.
	The Intelligent Inspection License enables productive use of the complete tool set, including powerful deep learning image analysis tools for solving problems that are not possible with rule-based machine image processing.
Extension options	The SICK Nova-Tool plug-in enables customer-specific or new tools to be added. Development and customization of the tools is supported by SICK AppSpace and SICK AppStudio.
Supported products	picoCam2 (1.58 - 5.01 megapixel, monochrome and color) and midiCam2 (1.58 - 12.29 megapixel, monochrome and color)
Connection type/Interface	I/O, Power, SERIAL, INC, Fieldbus, CAN, SENSOR S1-S6, Ethernet with PoE, USB

#### Selected products

Sensor app	Toolkit	FPGA acceleration	Included license	Туре	Part no.	
	SICK algorithm API (image processing library) for customer development 2D	-	Intelligent Inspection	SIM2000-2AX4G10 Nova 2D II	1135069	
		(image processing library)	-	Quality Inspection License	SIM2000-2AX4G10 Nova 2D QI	1134353
			~	Quality Inspection License	SIM2500-2AX1G10 Nova 2D QI	1135070
		~	Intelligent Inspection License	SIM2500-2AX1G10 Nova 2D II	1135071	
	SICK algorithm API, HALCON	~	Quality Inspection License	SIM2500-2AX3G10 Nova 2D QI	1135072	
	(image processing library) for customer development			Intelligent Inspection License	SIM2500-2AX3G10 Nova 2D II	1135073



#### → www.sick.com/SIM2x00\_Nova

For more information, simply enter the link or scan the QR code to get direct access to technical data, CAD design models, operating instructions, software, application examples, and much more.



49

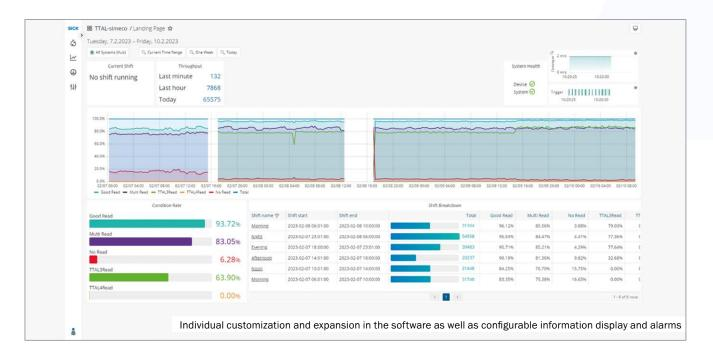


#### Software for integration

### Track and Trace Analytics Lite

Quick, easy diagnosis and data analysis of track and trace systems

- Overview of utilization and throughput of the overall system
- Calculation of relevant key performance indicators with access to object-related data sets via standard interface
- Clear visualization of the health status of the system at any given time
- Central analysis and monitoring of multiple systems
- Cost-effective retrofitting for track and trace systems thanks to minimal hardware requirements



#### **Product description**

The diagnostic and analysis software is specifically tailored to track and trace systems. Even the free version provides access to system, object and process data in real time. With this data, you can continuously check the health status of the system; performance metrics can be automatically calculated and visualized. The software is flexibly expandable and offers central management of multiple systems and access to object images as additional functions. Specific object data can be exported and integrated into customer IT systems. Installing the software on the system controller ensures secure, fast and scalable data preparation.



#### Technical data overview

Description	Software for visualization and analysis of track and trace systems
Supporting products	Track and trace systems from SICK
Operating system	Installation is done on the SIM2000-2 P system controller and is supported from firm- ware V37.

#### Selected products

Description	Туре	Part no.
Free version	TTAL Free	2139000
Extension to include access to historical data, as well as integration with Hub View	TTAL Basic	2136730
Basic scope with access to object images	TTAL Image	2137251
Basic scope with extension to include access to data sets for further processing	TTAL Connect	2137252
Basic scope with extension to analyze and monitor multiple systems from a central access point (hub)	TTAL Hub	2137249
Extension of the stroke scope to include access to data sets for further processing	TTAL Hub Connect	2137254
Extension of the image scope to include access to data sets for further processing	TTAL Image Connect	2137255
Extension of image scope to analyze and monitor multiple systems from a central access point (hub)	TTAL Image Hub	2137253
Full version with image, hub and connect scope	TTAL Image Hub Connect	2137256



#### → www.sick.com/Track\_and\_Trace\_Analytics\_Lite



#### Track and trace systems

### Lector Identification System

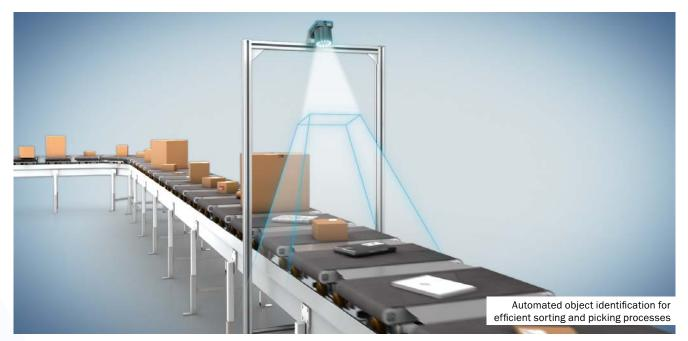
Fast image-based code reading and assignment with small object gaps

- Less manual post-processing thanks to high read rate
- Allows a high throughput due to combination of high conveyor speed and small gaps between objects
- Quick and easy commissioning
- Cost-effective solution due to small number of cameras
- Fast image transmission for vision applications



#### **Product description**

The Lector Identification System reads codes and assigns them to the associated object. Thanks to its high resolution, the small, powerful Lector85x 12-megapixel matrix camera offers reliable read results for any object size. It successfully reads codes regardless of the code quality thanks to intelligent, AI-based decoding algorithms. The high processing power also allows high conveyor belt speeds for greater throughput. Through real time object tracking and three-dimensional software assignment, the Lector Identification System reliably performs the code assignment task even with small object gaps. The system can be extended with additional identification technologies or additional functions such as dimensioning and weight recording.



#### Technical data overview


Sectors	Courier, express, parcel, and postal Retail and warehousing Storage, handling and sorting Airports
Conveyor speed	0 m/s 3.5 m/s
Minimum object distance	≥ 50 mm
Code types	1D 2D
Sensor resolution	5MP, 9MP, 12MP
Covered side of object	Top, right, left, front, back, bottom
Can be expanded with the following products	ICR system, volume measurement system, weighing system, RFID

#### Selected products

Covered object sides	Reading field width	Туре	Part no.
Тор	0 mm 800 mm	Logistics Lector Array Top-101	1131799
Top, left, right	0 mm 800 mm	Logistics Lector Array 3-sided-102	1131777
Top, left, right, front, back	0 mm 700 mm	Logistics Lector Array 5-sided-102	1131781
Top, left, right, front, back	0 mm 1,000 mm	Logistics Lector Array 5-sided-104	1131784



#### → www.sick.com/Lector\_Identification\_System




#### Track and trace systems

### ICR Identification System Color

# Efficient sorting of objects at the highest conveyor speeds

- All-in-one device: Code reading, image capture and image processing in one system
- 8/12 k quad-line color sensor
- Throughput of more than 18,000 objects/h at conveyor speeds of up to 4.5 m/s
- High-resolution image quality (200 dpi) for the best read rates, OCR results, video coding and vision applications
- Completely integrated code reading and vision solutions without requiring an additional PC/server







Extraction of additional information from the image with AI

#### **Product description**

The ICR (image-based code reader) track and trace system is the ideal identification solution for sorting processes at the highest conveyor speeds. The cubic and irregular shipping objects to be sorted are quickly and reliably identified while all common 1D/2D codes as well as postal codes are taken into account. The excellent image quality of the integrated camera also enables use in OCR, video coding and vision applications. The system can be used for thin conveyor widths as well as for widths of up to 1,600 mm and can be expanded to include products such as a volume measurement system.



#### Technical data overview

Sectors	Courier, express, parcel, and postal Retail and warehousing Storage, handling and sorting
Conveyor speed	0 m/s 4.5 m/s
Minimum object distance	≥ 50 mm
Reading field width	up to 1,600 mm
Code types	1D 2D 4-state
MTBF	120,000 h
Additional functions	Multiple 2D / 3D Vision Solutions directly on the camera

#### Selected products

Sensor resolution	Focus	Max. reading field width	Image resolution	Туре	Part no.
8.192 px	Dynamic focus control	1,200 mm	> 150 dpi (at 4.5 m/s) > 295 dpi (at 4.5 m/s)	ICR890-4 8k Pro Color	on request
12.288 px	Dynamic focus control	1,600 mm	> 150 dpi (at 4.5 m/s) > 295 dpi (at 4.5 m/s)	ICR890-4 12k Pro Color	on request



#### → www.sick.com/ICR\_Identification\_System

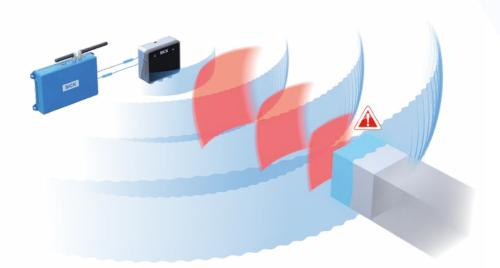


Object detection systems

### **AOS Radar**

High detection reliability for hazardous situations in outdoor areas

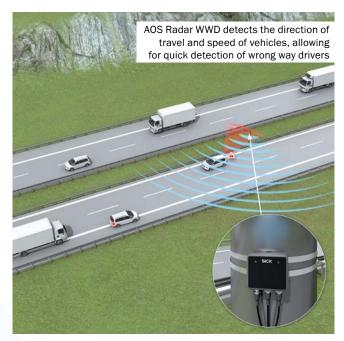
- Non-contact measurement process with radar technology
- High detection reliability and performance in any weather conditions
- Individual determination of objects with high potential for collision
- All common interfaces for connection to the customer system
- Access via web browser



Non-contact measurement procedure with radar technology and evaluation and alarms by the Telematic Data Collector gateway system

#### **Product description**

The AOS Radar (Advanced Object Detection System) object detection system enables early detection of dangerous situations with a high potential for collision. The data recorded by the radar sensor is then evaluated multiple times to rule out incorrect detection and clearly verify objects. Even in difficult weather conditions, it offers high detection reliability. This is how the system helps to increase safety and prevent accidents. The unit responsible for evaluation and alarming is the integrated Telematic Data Collector gateway system, which has a wireless communications interface in addition to common industrial interfaces.





#### Technical data overview

Scope of delivery	Radar sensor RMS2000, Telematic Data Collector, TEMS-based software "Wrong Way Driver" on Telematic Data Collector
Output data	Time Lane assignment Trajectory Direction of travel Speed Validity status Wrong way driver alarm via I/Os, TCP/IP, mobile communications, MQTT
Mounting position	Above or next to the lane (0.4 m 5 m)
Supply voltage	24 V (9.5 V 36 V)

#### Selected products

Version/Application	Туре	Part no.
Europe, Middle East, Africa, APAC excluding Japan	AOS2001-GC WWD	1133090
North America, Latin America	AOS2001-AC WWD	1133091
Japan	AOS2001-JC WWD	on request



#### → www.sick.com/AOS\_Radar

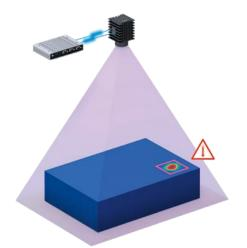


**Object detection systems** 

### Area Hotspot Detection System

### Detect and issue alarms for overheated surfaces fully automatically

- Prevention of fires due to early detection of overheated surfaces
- Targeted alarms when temperature limits are exceeded in various monitoring areas
- Output of the measurement data with thermal images for logging the hot spot monitoring
- Data transmission via TCP/IP, ProfiNet, I/O interfaces
- Use both in- and outdoors thanks to proven infrared technology



Fully automatic detection of overheated surfaces of various objects and materials both in- and outdoors




Definition of several monitoring areas with different temperature thresholds

#### **Product description**

The Area Hotspot Detection System uses thermal imaging cameras to detect overheated surfaces, e.g. on batteries, silo walls or pipelines. Early detection of hot spots can proactively prevent fires. The system continuously measures the temperature of the measured object fully automatically. Several monitoring areas with different temperature limits can be defined. When the defined threshold is exceeded, an alarm is sent to the higher-level system, which enables an early response to the fire hazard.



The thermal imaging camera checks the high-voltage storage units before installation for hot spots and thus for a potential fire hazard



transport at a speed of up to 1.5 m/s

#### Technical data overview

System components	Infrared camera EC700 Miscellaneous accessories
Output data	Alarms Alarm data Temperature data System status Thermal images
Measuring range, temperature	- 20 °C + 1,000 °C
Alarm threshold	Adjustable (- 20 °C + 1,000 °C)

#### Selected products

Aperture angle	Туре	Part no.
29°	AHD129	1136342
51°	AHD151	1135502
95°	AHD195	1136343



#### www.sick.com/Area\_Hotspot\_Detection\_System




#### Quality control systems

### Pallet Classification System

Fast and reliable classification of different pallet types

- Automatic pallet classification during operation without manual effort
- Transparency about pallet stocks
- Artificial neural network for evaluating a wide range of pallet types
- No expert knowledge needed to operate the system
- Easy integration into existing plants



PACS can be mounted at any position along the conveyor system and captures images of the pallet blocks from two sides



An artificial neural network evaluates the images and identifies the pallet type based on the branding on the pallet block

#### **Product description**

The Pallet Classification quality control system automatically classifies the pallets arriving at the incoming goods department. To do so, midiCam2 2D machine vision cameras record images of the pallet blocks while the pallet passes through the system. With the help of a pre-trained artificial neural network, the pallet type, for instance EPAL, Chep or UIC, is checked. PACS thus enables the correct accounting of deposit pallets or pallets subject to a pooling system. As a result, PACS ensures smooth pallet management as well as transparency regarding the current pallet inventory.



#### Technical data overview

Typical object speed	0.5 m/s
Ambient temperature, operation	0 °C + 40 °C
Export data formats	FTP (images of pallet blocks and pallet load) TCP/IP (result log)
Configuration interface	Web interface
Supply voltage	24 V DC (21.6 V DC 26.4 V DC)

#### Selected products

Task assignment	Load documentation	Туре	Part no.
Pallet classification	-	PACS1000-221	1132663
Pallet classification and load documentation	An additional midiCam2 above the conveyor cap- tures the load of the pallet for documentation.	PACS1000-321	1127835



→ www.sick.com/Pallet\_Classification\_System



#### Gateway systems

### Automated Load Detect Ident System

Reliable load detection and identification for traceable loading and unloading of industrial vehicles

- Tracking of loading and unloading operations and cargo information of the transport vehicles
- Data basis for indirect localization of goods and therefore transparency about the location of the goods
- Easy configuration and complete data control



Automatic load detection with distance sensors and load identification with technologies such as RFID, laser and camera

#### **Product description**

The Automated Load Detect Ident System is a gateway system for the automatic detection of loading and unloading processes of industrial vehicles in logistics. The system detects the load with distance sensors and identifies it with technologies such as RFID, 1D and 2D codes. The pre-processed information is transmitted wirelessly to a software infrastructure. SICK has the Asset Analytics software solution for this purpose, which links the data with the position of the vehicle. Indirect localization means that it is known at all times where the material, load carrier and vehicle are currently located.



#### Technical data overview

Scope of delivery	TDC-E210GC/AC with ALDIS software module including connection cable and operating manual, sensors for load detection and identification
Supported sensors for load detection	Distance sensors, 2D LiDAR sensors, photoelectric sensors
Supported sensors for load identification	Image-based code readers, fixed mount barcode scanners, RFID read/write units, mobile handheld scanners
Operating system	Linux with Micro Services
Eco-system	Docker
Data protocol	MQTT, REST API
Connectivity	Mobile communication (4G) WLAN, LAN
GPS	Yes, GPS, GLONASS, BeiDo, Galileo
Serial	Yes , RS-232
Inputs/outputs (I/O)	6 analog inputs (configurable, current and voltage), 6 digital inputs/outputs (configurable), 2 additional digital inputs, 2 additional digital outputs

#### Selected products

Controller	Sensors for load detection	Sensors for load identification	Туре	Part no.
TDC-E210GC/AC	DS35 mid range distance sensor WTT12L-B2573 photoelectric	RFID read/write device with integrated RFU630 antenna	ALDIS-RFID30	on request
depending on region	depending proximity sensor	CLV650 fixed mount barcode scanner	ALDIS-LASER50	on request
TiM361 2D LiDAR sense	TiM361 2D LiDAR sensor	Lector654 image-based code reader	ALDIS-VISION54	on request



→ www.sick.com/Automated\_Load\_Identification\_and\_Detection\_System For more information, simply enter the link or scan the QR code to get direct access to technical data, CAD design models, operating instructions, software, application examples, and much more.



#### Digital solutions for integration

### **SICK Maritime Suite**

#### The digital solution for the maritime industry

- Save time: The MARtracker and MARpems digital services reduce manual data entry
- More transparency: The MARtracker digital service reports the conformity status of an entire fleet of ships online
- More process reliability: MARpems continuously monitors operation of the scrubber
- MARpems provides temporary emission compliance in the event of the failure of the gas analyzer to meet IMO directive MEPC.1 / Circ883 / Rev.1




Saves operating costs and supports you in meeting statutory requirements



Tailored solution: Digital services can be activated as needed

#### **Product description**

Everything at a glance: With the SICK Maritime Suite ship owners and ship managers gain full transparency over their fleet, thereby saving operating costs. With the help of the SICK Maritime Suite, you can select individual digital services according to your specific requirements. These provide information in real time – for more transparency and simplified error analysis.



#### Technical data overview

MARtracker	Cloud based app for checking the conformity of the emission values of scrubber systems on one or more ships (fleet) in accordance with MARPOL standards and regulations.
MARpems	PEMS stands for Predictive Emission Monitoring System. On-premise solution for calculating emissions based on customer-specific process para- meters for redundant compliance in the field of emission monitoring on ships with installed scrubbers.

#### Selected products

Description	Туре	Part no.
SICK Maritime Suite	MARtracker	on request
SICK Manufile Suite	MARpems	on request



#### → www.sick.com/SICK\_Maritime\_Suite

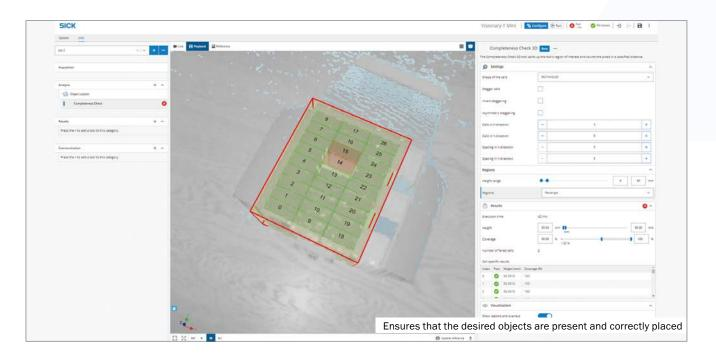


SICK AppSpace SensorApps

# SICK Nova for Visionary-S/T Mini


Turnkey and adjustable SensorApps for diverse applications

- 2D and 3D image processing inspection
- Presence Inspection applications
- User-friendly interface launched via a web browser
- Quick adaptation with SICK Nova plug-in tools
- I/O and TCP/IP interface



#### **Product description**

For example, the Presence Inspection toolset running on the Visionary-S and Visionary-T Mini cameras ensures that the desired quality criteria for packaging contents are met and that no unwanted features are present. Inspection is done using special tools for image analysis which are configured using a graphic user interface in a web browser. Tool plug-in support provides exceptional customization options.



#### Technical data overview

Application	Detection and measurement in 3D, presence control, quality control
Included license	The Presence Inspection License offers the option of using a subset of the tools of a SICK Nova SensorApp. The Presence Inspection toolset is used to ensure that desired qualities or properties are present and undesirable elements are not.
Extension options	The SICK Nova-Tool plug-in enables customer-specific or new tools to be added. Development and customization of the tools is supported by SICK AppSpace and SICK AppStudio.
Supported products	Visionary-S AP, Visionary-T Mini AP, Presence Inspection License
Technology	3D snapshot, image analysis

#### Selected products

Description	Туре	Part no.
Nova Visionary-S SensorApp with Presence Inspection toolset	Nova Visionary-S	on request
Nova Visionary-T Mini SensorApp with Presence Inspection toolset	Nova Visionary-T Mini	on request



www.sick.com/SICK\_Nova\_SensorApps



Digital Services for Integration

# FTMg Premium Monitoring Box

Digital service reduces compressed air costs by up to 30%


- Digital solution consisting of the FTMg flow sensor (data provider), the TDC (gateway) and the FTMg Premium Monitoring Box
- Automatic detection of leakages, inefficiencies and overconsumption
- Customized alerting module for easy configuration of notifications
- Can be implemented independently of the customer PLC as a stand-alone system





#### **Product description**

The FTMg Monitoring Box Premium is a scalable digital service for monitoring, analyzing and predicting service and process data. The FTMg flow sensor is used to continuously monitor and analyze compressed air consumption. By combining the FTMg and Monitoring Box, you can easily detect static leaks or compare the compressed air consumption per measuring point. This lowers costs, optimizes production efficiency or reduces service work.



#### Technical data overview

Process data	Reference conditions for flow, energy, flow velocity, mass flow, mass, volume flow, volume, temperature, pressure
Calculated supplementary data	Statistical values (Min, Max, Avg) Total min. volume flow (standstill) Volume flow during downtime (min, trend) Volume flow during operation (max, trend) Average flow speed KPI Average flow rate KPI Average flow rate KPI Average flow KPI Average pressure KPI Overall volume KPI (compressed air consumption) Overall cost KPI (based on compressed air consumption) Overall energy KPI Health status KPI
Static data	Firmware version Serial number Measuring pipe nominal width
Service data	Device state System status Day since last reset

#### Selected products

Supported products	Туре	Part no.
FTMg-E	FTMg Premium Monitoring Box	1617432



#### → www.sick.com/Monitoring\_Box



#### **LiDAR** localization

### **CODE-LOC**


### Code-based localization software for automated guided vehicles (AGVs)

- Very high localization accuracy of up to +/- 1 mm
- Reliable and accurate localization regardless of the contours
- Teach-in of any code layouts possible
- Flexible solution for applications in dynamic environments
- Combination of code-based and contour-based localization using the LiDAR-LOC 2 application software



#### **Product description**

CODE-LOC is an application software for localizing automated guided vehicles (AGVs). Navigation is done with the help of 2D codes on the ground. CODE-LOC is suitable for vehicles without LiDAR sensors and for use in highly dynamic environments with constantly changing contours. Typical fields of application are goods-to-person picking processes in which entire storage racks are transported from bulk storage by AGVs. CODE-LOC can also be used in block storage and sorting applications in large halls. CODE-LOC can be used as a stand-alone software solution or as a standard component of the LiDAR-LOC 2 application software. This makes it possible to localize AGVs in a wide range of environments.



#### Technical data overview

Product category	Embedded software
Output data	Position (X, Y, direction angle)
Repeatability	Typ. 10 mm, position Typ. 1 mm, on codes Typ. < 0.25°, orientation Depending on the quality of the odometry
Speed	≤ 4 m/s, translatory ≤ 45 °/s, rotatory
Supported products	GLS611 GLS100 SIM1000 FX

#### Selected products

Description	Туре	Part no.
LiDAR localization	CODE-LOC	1132922



→ www.sick.com/CODE-LOC

### WORKING WITH SICK IN A DIGITAL WORLD

#### Make your digital business environment comfortable

#### Find a suitable solution in next to no time

- Online product catalog
- Application Solver
- Online configurators and selectors

#### My SICK is your personal self-service portal

- Open around the clock
- Clear product information
- Company-specific price conditions
- Convenient ordering process
- Document overview
- Availability and delivery times

#### Register now:

→ www.sick.com/myBenefits

#### Even more value

- Digital Customer Trainings → www.sick.com/c/g300887

### SERVICES FOR MACHINES AND SYSTEMS: SICK LifeTime Services

The sophisticated and versatile LifeTime Services perfectly complement the comprehensive SICK product range. Services range from product-independent consulting to traditional product services.



### SICK AT A GLANCE

SICK is a leading manufacturer of intelligent sensors and sensor solutions for industrial applications. With more than 11,900 employees and over 50 subsidiaries and equity investments, as well as numerous international agencies, SICK is always close to its customers. An extensive range of products and services creates the ideal basis for controlling processes securely and efficiently, protecting individuals from accidents and preventing damage to the environment.

SICK has extensive experience in various industries and understands their processes and requirements. With intelligent sensors, SICK delivers exactly what the customers need. In application centers in Europe, Asia, and North America, system solutions are tested and optimized in accordance with customer specifications. All this makes SICK a reliable supplier and development partner.

Comprehensive services round out the offering: SICK LifeTime Services provide support throughout the machine life cycle and ensure safety and productivity.

That is "Sensor Intelligence."

#### Worldwide presence:

Australia, Austria, Belgium, Brazil, Canada, Chile, China, Czech Republic, Denmark, Finland, France, Germany, Great Britain, Hungary, Hong Kong, India, Israel, Italy, Japan, Malaysia, Mexico, Netherlands, New Zealand, Norway, Poland, Romania, Russia, Singapore, Slovakia, Slovenia, South Africa, South Korea, Spain, Sweden, Switzerland, Taiwan, Thailand, Turkey, United Arab Emirates, USA, Vietnam.

Detailed addresses and further locations → www.sick.com





SICK Sensor Intelligence.